SET LAUFEN PRO S

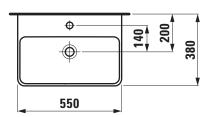
Countertop basin Compact 81895.8

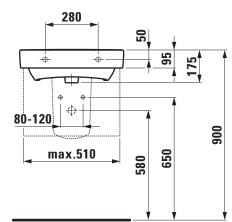


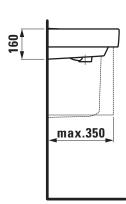
TECHNICAL DATA

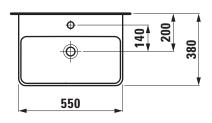
Order no.	81895.8	Mounting acc. excl.	Mounting set M10 x 140 mm,
Certified to	EN 31		order no. 89988.2
Dimensions	550 x 380 mm	Colours	see colour table
Inside dimensions		SPECIFICATION TEXT	
of the basin	500 x 225 mm	Compact countertop basin LAUFEN PRO S, sanitary ceramic	
matching for	Vanity unit Laufen Pro S, order no. 48302.1,	EN 31	
	48302.2	dimensions 550 x 380 mm, , angular	
Specification	Charge 104 – 1 centre tap hole	1 centre tap hole	
Special specification	Charge 109 – without tap hole	Special feature: overflow channel glazed	
	Charge 142 - without tap hole, without overflow	Further options / accessories: Surface refinement LCC (only white),	
	and without open drain	without tap holes, without tap holes/overflow and open drain,	
	Charge 156 – 1 centre tap hole, without overflow	1 tap hole/without overflow and open drain, siphon cover, pedestal,	
	and without open drain	bathtubs, vanity unit, furniture	
Weight	12,0 kg	Order no. 81895.8	
Accessories excl.	Siphon cover, order no. 81995.1		
	Pedestal, order no. 81995.0		

TECHNICAL DRAWINGS / S 1 : 20









* = Effective height must be fixed according to the height of the pedestal.

